

Comflex[™] Care Bahama Recliner - Narrow

Our Comflex Care Chair is a popular choice for many healthcare environments. It's available in gas or electric formats, easy to maneuver and simple to clean for infection control. It's been carefully designed to keep your patients or residents social at meal times, fitting in closely to many dining tables.





Features

- 'Tilt in space' seat and leg-rest action
- Euro style reclining backrest with built-in Bahama style head wings
- Elevating standard legrest
- Incorporates pressure management Multicush gel seating with air cushion backrest system
- · Fixed lounge style armrest
- Includes push handle
- 180kg safe working load
- 5 year limited warranty
- Available in a huge range of Healthcare grade upholstery colours
- Australian made

Accessories

- Deluxe leg-rest (pictured below)
- Meal Tray
- 2 position fold back Lateral Supports

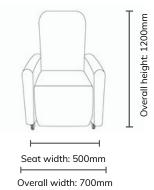


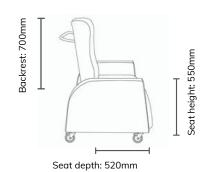
Deluxe leg-rest including fold-out footplate

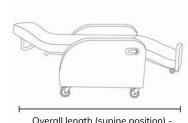


Lateral supports

Specifications







Overall length (supine position) -Standard Legrest: 1750mm

Model Options

Comflex Care Bahama Recliner - Standard: CRS Comflex Care Bahama Recliner - Narrow: CRN